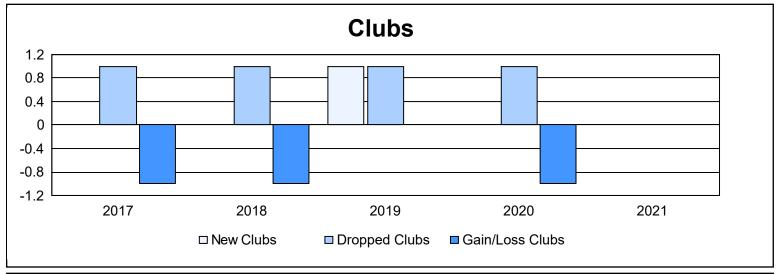
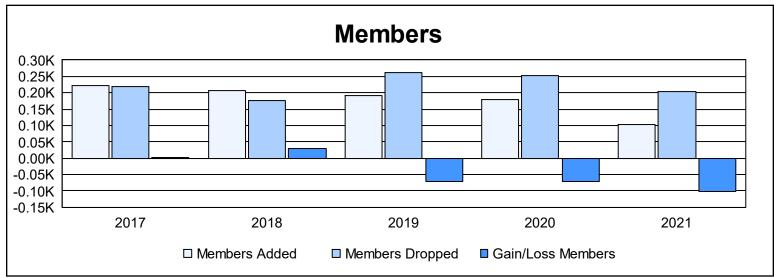
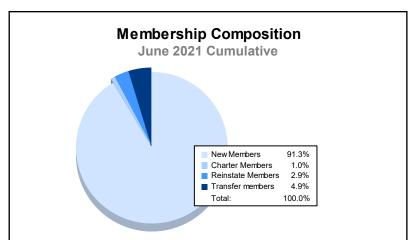
District 332 D As of June 2021 Cumulative

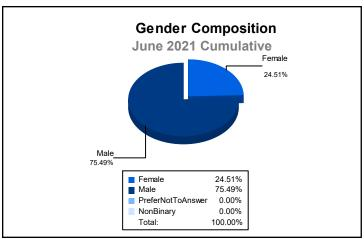
Year	New Clubs	Dropped Clubs	Gain/ Loss Clubs	New Members	Charter Members	Reinstate Members	Transfer Members	Total Member Added	Total Members Dropped	Gain/ Loss Members
2016-2017	0	1	-1	202	0	3	16	221	218	3
2017-2018	0	1	-1	201	0	7	0	208	177	31
2018-2019	1	1	0	166	21	3	0	190	261	-71
2019-2020	0	1	-1	170	0	4	6	180	251	-71
2020-2021	0	0	0	94	1	3	5	103	204	-101
Average	0	1	-1	167	4	4	5	180	222	-42





MBR0065 Page 1 of 2 5/10/2022 2:54:45AM





MBR0065 Page 2 of 2 5/10/2022 2:54:45AM